

BeST-SLED®

Integrated Spectral Bench (ISB) - Product Brief

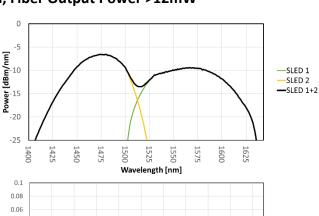
Description: Integrated Spectral Bench: 2 SLEDs: 1480nm, 1550nm, PM Fiber,

Spectral Coverage: 1435nm -1605nm, FWHM: 170nm, CW: 1520nm, Fiber Output Power >12mW

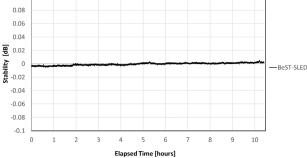
The Luxmux Broadband source (BeST-SLED®) can be configured with up to 6 light sources combined as a single spectrum product. The system provides individual control of light sources through a digitally controlled interface. The ISB is designed to offer up to 19 spectral combinations, which creates a compact and powerful unit that can widen the performance of its intended application use. Individual SLED performance dashboards are provided for optimum set up calibration as required. The light source is integrated with a high-performance SLED driver and temperature control electronics in a rugged compact package. Power meters can be added for additional monitoring capability.

Luxmux's Spectral Stitching technique of integrating multiple wavelengths into a single broad spectrum is designed for optimum coupling efficiency into a single mode fiber. This brings exceptional flexibility and usability to the sensing marketplace. The BeST-SLED® product lines can be spectrally tailored to suit specific application needs and offer excellent back reflection immunity, better than 35dB. This provides extremely high stability, making these sources ideal for:

- Optical component Testing
- Telecom Test Equipment
- Optical Coherence Tomography
- Optical Sensing
- White Light Interferometry
- Research and Development



U i



KEY FEATURES

- 2 Superluminescent Diodes (SLEDs) in a single package
- All SLEDs can be run from 0-100% of maximum rating
- Fiber Coupled Output Power of >12mW
- Bandwidth FWHM>170nm, @10dB >200nm
- The best combination of power and spectrum width in multi-SLED modules
- Each SLED comes with a built-in independent monitor photodiode
- Optional: Integrated InGaAs Power Meter
- Internally Optimized for maximum coupling efficiency with PM1300-XP Fiber
- Integrated Optical Isolation (35dB)
- Light Output: FC/APC Connector (Optional FC/PC or SMA)

- CW operation (Excellent Stability < 0.1dB)
- Intensity modulation available
- Custom API available
- USB, RS-232, Ethernet communication
- Spectrum Ripple:
 - Standard Performance < 0.45dB
 - Enhanced Performance < 0. 30dB
 - High Performance < 0.15dB
- RIN typical -130dB/Hz
- Operating temperature 0 to 35°C without additional Heatsink.
 Provides over temperature protection with internal optical bench temperature monitor
- 12 VDC powered
- Remote operation from a PC/laptop or manual dip switches

PERFORMANCE HIGHLIGHTS

Product	Conditions	CWL [nm]	I _{OP} [mA]	P [mW]	B _{FWHM} [nm]	B _{@10dB} [nm]
SLED 1	CW	1550	500	6	75	120
SLED 2	$T_{OP} = 25^{\circ}C$	1480	350	6	50	85
SLED 1+2	T _{TEC} = 21°C	1520	850	12	170	200

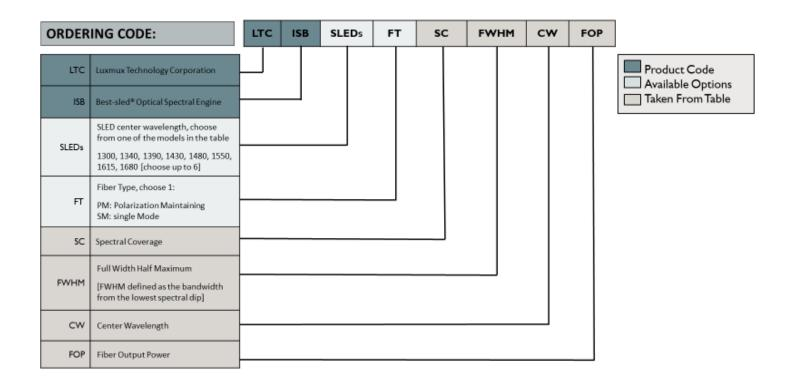




This document is the property of Luxmux and contains confidential and proprietary information. Luxmux reserves the right to make product design or specifications changes without notice #LTC-ISB-1480 1550-PM-1435 1605-170-1520-12 PB 2020 02 19



Redefining Spectral Boundaries



Ordering Code: LTC-ISB-(SLEDS)-{FT}-{SC}-{FWHM}-{CW}-(FOP)	SLEDs [nm]	FT	SC [nm]	FWHM [nm]	CW [nm]	FOP [mW]
LTC-ISB-1615_1680-PM-1575_1725-150-1650-12	1615, 1680	PM	1575 - 1725	150	1650	12
LTC-ISB -1480_1550_1615-PM-1435_1640-205-1538-18	1480, 1550, 1615	PM	1435 - 1640	205	1538	18
LTC-ISB-1340_1390_1430-PM-1310_1465-155-1388-20	1340, 1390, 1430	PM	1310 - 1465	155	1388	20
LTC-ISB-1300_1340_1390_1430-PM-1265_1465-200-1365-25	1300, 1340, 1390, 1430	PM	1265 - 1465	200	1365	25
LTC-ISB-1480_1550_1615_1680-PM-1435_1725-290-1580-25	1480, 1550, 1615, 1680	PM	1435 - 1725	290	1580	25
LTC-ISB-1300_1340_1390_1430_1480-PM-1265_1500-235-1383-35	1300, 1340, 1390, 1430, 1480	PM	1265 - 1500	235	1383	35
LTC-ISB-1340_1390_1430_1480_1550-PM-1305_1605-300-1455-35	1340, 1390, 1430, 1480, 1550	PM	1305 - 1605	300	1455	35
LTC-ISB-1300_1390_1480_1550_1615_1680-PM-1265_1725-460-1495-40	1300, 1390, 1480, 1550, 1615, 1680	PM	1265 - 1725	460	1495	40
LTC-ISB-1480_1550-PM-1435_1605-170-1520-12	1480, 1550	PM	1435 - 1605	170	1520	12
LTC-ISB-1340_1390_1430_1480_1550_1615-PM-1310_1640-330-1475-38	1340, 1390, 1430, 1480, 1550, 1615	PM	1310 - 1640	330	1475	38
LTC-ISB-1300_1340_1390_1430_1480_1550-PM-1265_1605-340-1435-40	1300, 1340, 1390, 1430, 1480, 1550	PM	1265 - 1605	340	1435	40
LTC-ISB-1430_1480_1550-PM-1410_1605-195-1508-19	1430, 1480, 1550	PM	1410 - 1605	195	1508	19
LTC-ISB-1300_1340_1390-PM-1265_1420-155-1343-20	1300, 1340, 1390	PM	1265 - 1420	155	1343	20
LTC-ISB-1390_1430_1480-PM-1355_1500-145-1428-19	1390, 1430, 1480	PM	1355 - 1500	145	1428	19
LTC-ISB-1550_1615_1680-PM-1515_1725-210-1620-18	1550, 1615, 1680	PM	1515 - 1725	210	1620	18
LTC-ISB-1300_1340-PM-1265_1365-100-1315-12	1300, 1340	PM	1265 - 1365	100	1315	12
LTC-ISB-1390_1480_1550-PM-1340_1610-270-1475-20	1390, 1480, 1550	PM	1340 - 1610	270	1475	20
LTC-ISB-1300_1390_1480-PM-1265_1500-235-1383-20	1300, 1390, 1480	PM	1265 - 1500	235	1383	20
LTC-ISB-1390_1480_1550_1615_1680-PM-1340_1725-385-1533-32	1390, 1480, 1550, 1615, 1680	PM	1340 - 1725	385	1533	32

This document is the property of Luxmux and contains confidential and proprietary information. Luxmux reserves the right to make product design or specifications changes without notice #LTC-ISB-1480_1550-PM-1435_1605-170-1520-12_PB_2020_02_19