

# 850nm 200mW VCSEL Diode VD-0850P-200M-XX-2A0

#### **Features**

- 850nm single wavelength
- Low wavelength drift
- Oxide isolation technology
- Low threshold current
- High reliability
- Easy to collimate

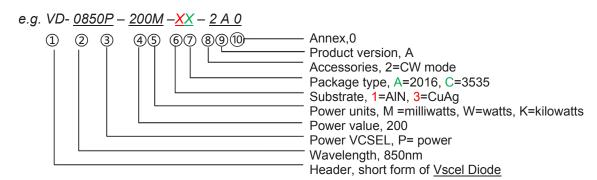
## **Applications**

- 3D sensors
- Lidars
- IR illuminations
- Medical application
- Proximity sensors

# **PRODUCT IDENTIFY**

Part Number	Description
VD-0850P-200M-XX-2A0	850nm 200mW VCSEL Diode

#### **CODE RULES**



I. Absolute Maximum Ratings

i. Aboolato maximam ratingo						
Parameter	Symbol	Rating	Unit			
Case Operating Temp	Тор	-40 to 60	°C			
Storage Temp	Tsto	-40 to 105	°C			
Reflow Soldering Temperature	Tsdr	260°C(10s)	°C			
Reverse Voltage	Vr	5	V			
Maximum Continuous Current	Imax	0.7	A			
ESD exposure (Human body) model	ESD	2K	V			

#### Note:

- 1. Stresses greater than those listed under "Absolute Maximum Ratings" may cause permanent damage to the device. This is a stress rating only and functional operation of the device at these or other conditions above those indicated in the operations section for extended periods of time may affect reliability.
- 2. In its maximum rating diode laser operation could damage its performance or cause potential safety hazard such as equipment failure.
- Electrostatic discharge is the main reason for the laser fault of the diode. Take effective precautions against ESD. When dealing with laser diodes, use the wrist strap, grounding work surface and strict antistatic technology.

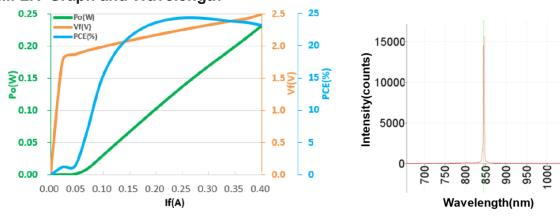


# II. Optical-electrical characteristics @25°C

Parameters	Symbol	Test Conditions	Min.	Тур.	Max.	Units
Optical Power Output	Po	I <sub>F</sub> =350mA	-	200	_	mW
Threshold Current	Ітн	-	-	50	_	mA
Slope Efficiency	η	Po =200mW	-	0.67	-	mW/mA
Power Conversion Efficiency	PCE	I <sub>F</sub> =350mA		24		%
Peak Wavelength	λ <sub>P</sub>	I <sub>F</sub> =350mA	840	850	860	nm
Laser Forward Voltage	VF	I <sub>F</sub> =350mA	2.3	2.4	2.5	V
Series Resistance	Rs	I <sub>F</sub> =350mA	6.57	6.89	7.14	Ohm
Beam Angle	θ	I <sub>F</sub> =350mA	-	20	25	Degrees
Wavelength shift	∂λρ/∂Τ	I <sub>F</sub> =350mA	-	-	0.07	nm/°C
Soldering Temperature	-	-	-	-	260(10s)	°C
Substrate	AIN; Cu/Ag					

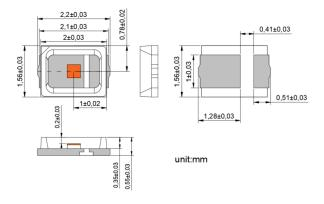
**Note:** Electro-Optical Characteristic with a package or diffuser would require further evaluation. Values are based on limited sample size and estimated values.

# III. LIV Graph and Wavelength



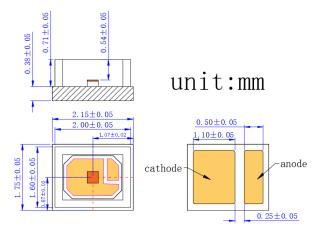
# IV. Mechanical Schematics (unit:mm)

## VD-0850P-200M-3A-2A0 (Substrate CuAg, Package 2016)

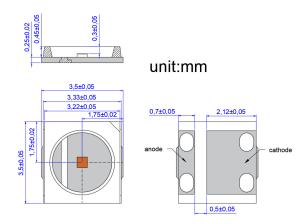




## VD-0850P-200M-1A-2A0 (Substrate AIN, Package 2016)

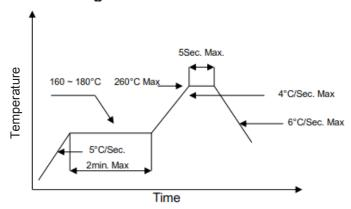


## VD-0850P-200M-3C-2A0 (Substrate CuAg, Package 3535)



**Note:** There may be some changes between sample and drawing, thus, the actual spec please refer to the sample that you received. And if any question please contact us.

# VI. SMT reflow soldering curve





**Note:** Reflow soldering can be operated only one time. During the temperature ramp-up, no forces may be exerted on the LD which could deform or damage them. After soldering completed, please also do not process until the product temperature ramp down to room temperature.

# VII. Treatment and protection measures

### Soldering precautions

The temperature of soldering iron must be controlled under 300°C during manual soldering. Also, VCSEL can be only soldered one time with the soldering time less than 3s. But, It is very hard to control the soldering temperature and homogenize solder paste because of the smaller size of VCSEL. In addition, it is easy to damage VCSEL structure even causes VCSEL losing efficacy. So, we advise you to use reflow soldering machine for operation.

#### Storage precautions

Our products were sealed by aluminum foil bag attaching packed desiccant, they are moisture proof and anti-static. please handle these gently to avoid damage. At the same time, please be ready for storage and take some moisture-proof measures to keep VCSEL away from dampness that may causes reliability failure.

Before opening, VCSEL must be kept below 30°C with 60%RH. Recommend for use within 90 days.

After opening, VCSEL must be kept in an environment that temperature lower than 30°C and humidity lower than 60%RH and used up within 24 hours. When the storage humidity reaches and exceeds 60%, the products must be dehumidified at 60°C for more than 24hours before use.

#### **Others**

- 1. Please use solder paste to cure the laser diode.
- 2. Please make sure that the heat of VD has been completely conducted to metal shell, to avoid affecting the optical power output.
- 3. This VD can be only used in constant voltage and current.
- 4. Operating voltage and current, refer to the table in paragraph II.
- 5. Please do not aim the laser to people or animal.
- 6. You can observe the laser spot through an image monitoring equipment.
- 7. Please do not touch VD surface by naked hands or squeeze the sealant on VD surface, or it may cause wrong optical angle and distorted laser spot, even damage the VD.
- 8. Please use ceramic suction nozzle to suck on the LD, so to avoid LD sticking to the nozzle.
- 9. Please add a 0.02s blowing action after locating the laser diode to aluminum substrate.

## **Ⅲ**. Revision history

Revision	Date	Description
V.01	2020/03/03	The second official edition
V.02	2020/05/20	Revision of package types